

In this unit:

Christmas and other holidays are celebrated around the world in so many ways. Students can research the sites and books I've provided to learn about different traditions and cultures.

This unit can be implemented in several different ways. Your students can choose a country and create a lapbook or choose several countries and put the templates into an interactive notebook. Either will work perfectly. Interactive notebooks and lapbooks work well in differentiating in the classroom.

I provided a color and black and white cover for each country. I also included some unique traditions on the templates. Your students can easily interchange these templates. Some of the traditions also apply other countries. For those who want to include Kwanzaa or Hanukkah but live in the USA, just add those templates with the USA. Google Site https://sites.google.com/site/childrenandcountries/

Countries included are:
Italy
Mexico
The Netherlands/Holland
Israel
France
United Kingdom
Australia
Germany
Canada

(Kwanzaa)



Foods

Poinsettia


Fold the colored folder till the flaps meet in the middle.

> Cut the cover along the dotted line. Glue on both sides of the flaps.

Students can even add more pictures to the lapbooks or interactive notebooks to fill in the spaces..




on the back.





HOIGOYS APOUNG The MOPIG



France







Glue this side to the folder. Fold along the dotted lines.


St.
Nicholas
Day

Fold here. Add a blank sheet the same size to write your information.






Fold here. Add a blank sheet under flap which is the same size to write your information.

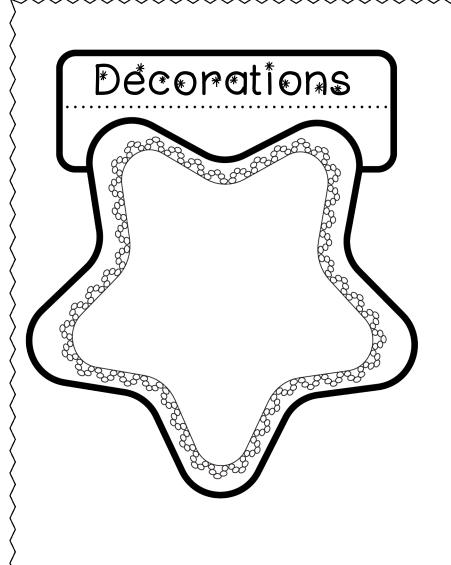


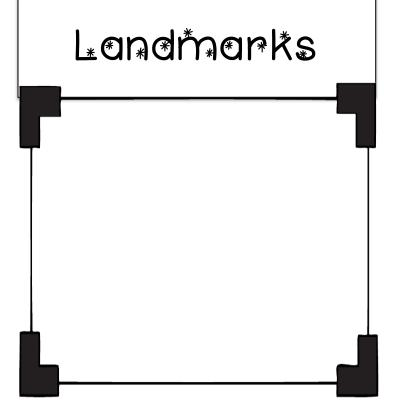
Cut along the solid line. Fold back. Glue along the edge of the left side. Add a blank sheet the same size as the template to write your information




Fold here. Add a blank sheet the same size to write your information. List different dishes and desserts that are prepared and served during the holiday season.

Card Design Your own card. Fold along the dotted line.

















HORGOYS AFOUNG The MORG





Merico

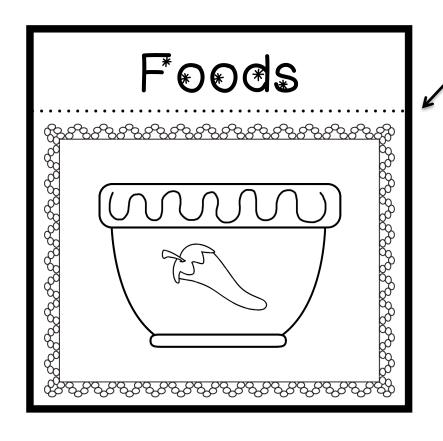




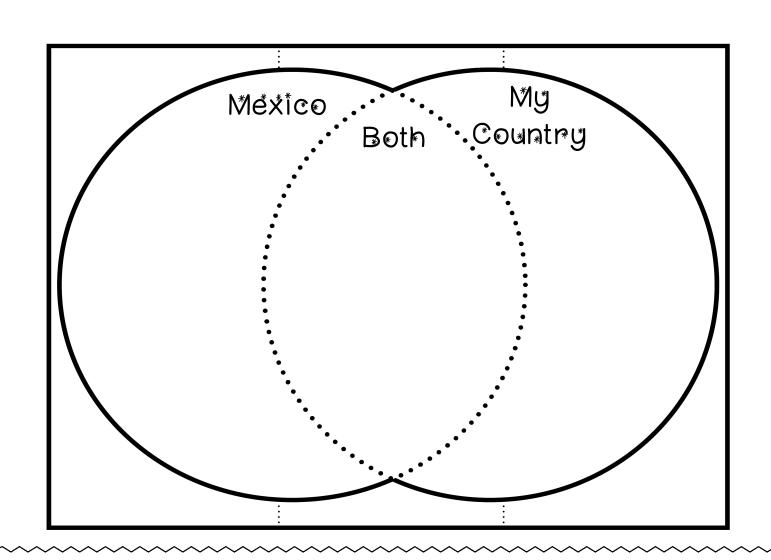
Fold here. Add a blank sheet under the template that's the same size to write your information.




Cut along the solid line. Fold back. Glue along the edge of the left side. Add a blank sheet the same size as the template to write your information




Fold here. Add a blank sheet the same size to write your information. List different dishes and desserts that are prepared and served during the holiday season.







Fold here. Add a blank sheet the same size to write your information.

> Card Design Your own card



Fold here. Add a blank sheet the same size to write your information.

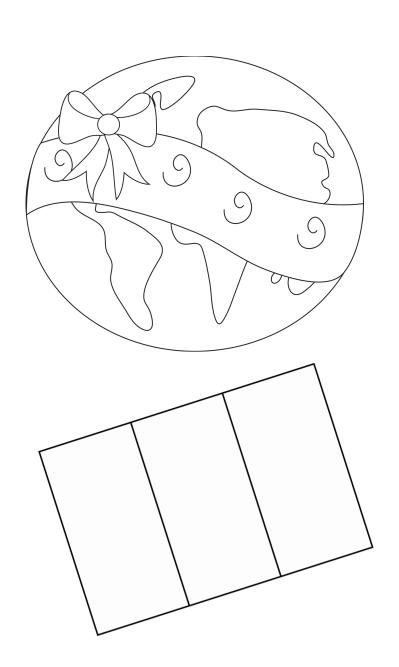





L*enemerks



HORIGOYS APOUNG The MOPIG



Stally






Stally




L*É BÉFORO

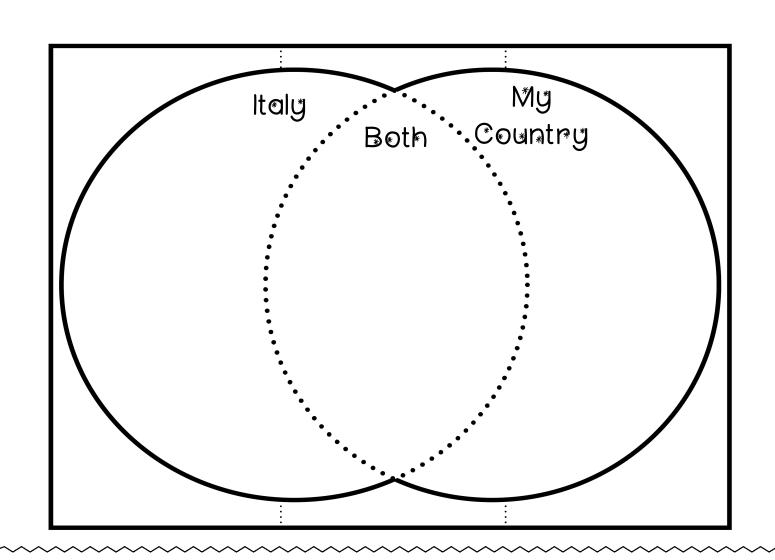
Fold here. Add a blank sheet the same size to write your information.




Cut along the solid line. Fold back. Glue along the edge of the left side. Add a blank sheet the same size as the template to write your information



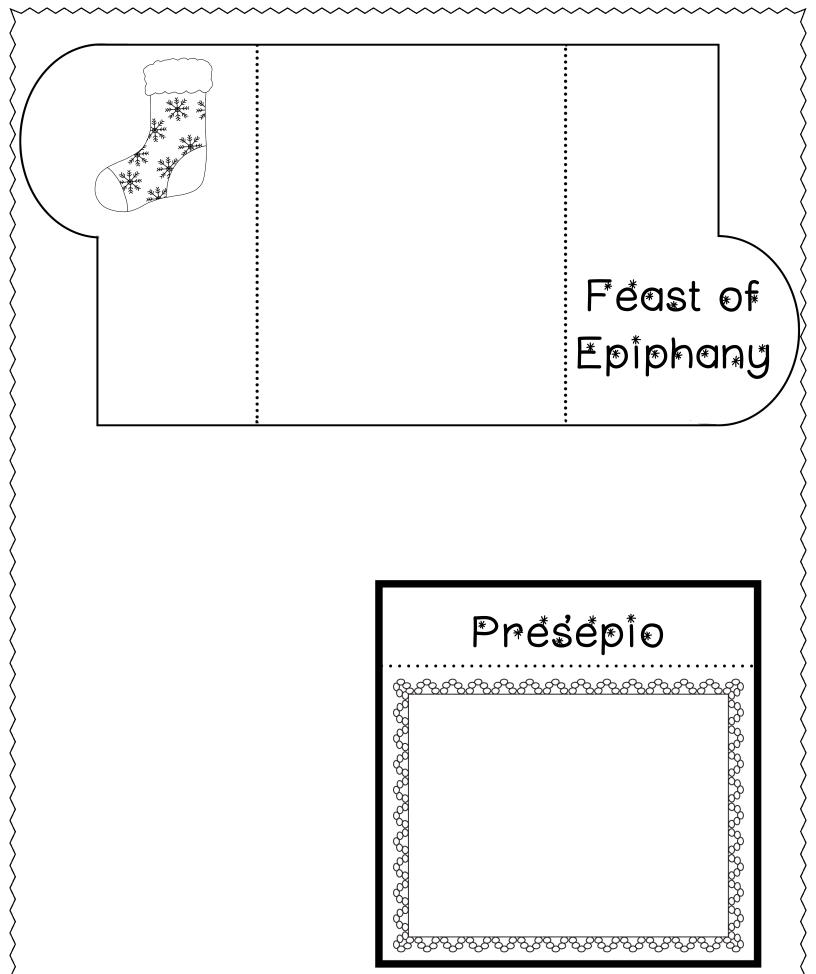
Fold here. Add a blank sheet the same size to write your information. List different dishes and desserts that are prepared and served during the holiday season.

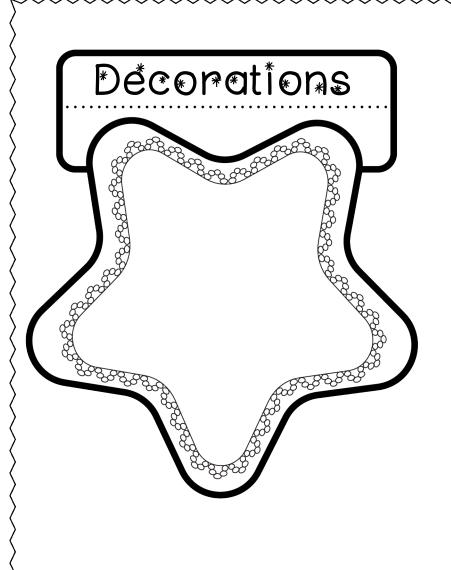


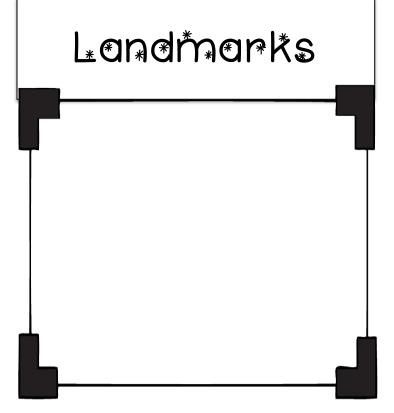


Fold here. Add a blank sheet the same size to write your information.

Card
Design
Your own
card
















Holland



HOIIGOYS APOUNG The MOPIG



Holland






Glue this side to the folder. Fold along the dotted lines.


St.
Nicholas
Day

Fold here. Add a blank sheet the same size to write your information.




December 5

Fold here. Add a blank sheet the same size to write your information.

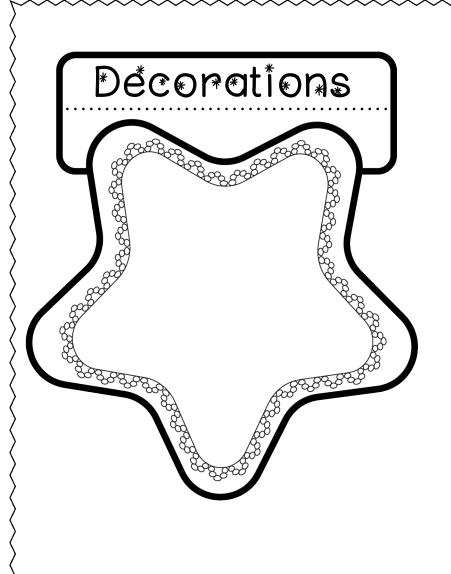


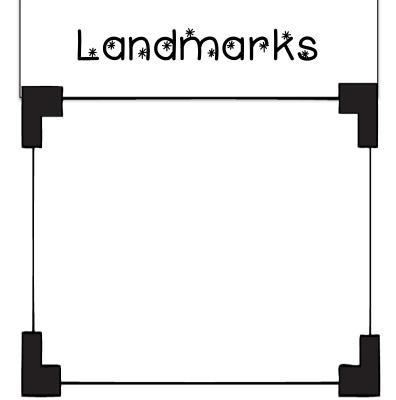
Cut along the solid line. Fold back. Glue along the edge of the left side. Add a blank sheet the same size as the template to write your information



Fold here. Add a blank sheet the same size to write your information. List different dishes and desserts that are prepared and served during the holiday season.

Card
Design
Your own
card. Fold
along the
dotted line.









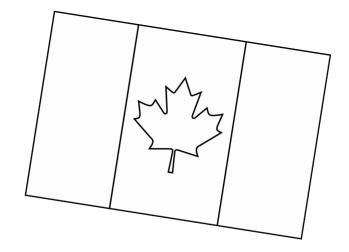


Canada



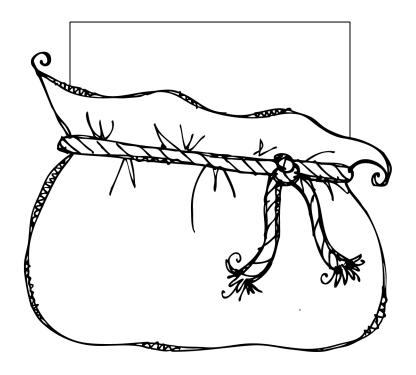
HOIGOYS APOUNG The MOPIG

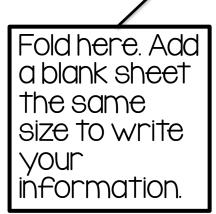





Canada







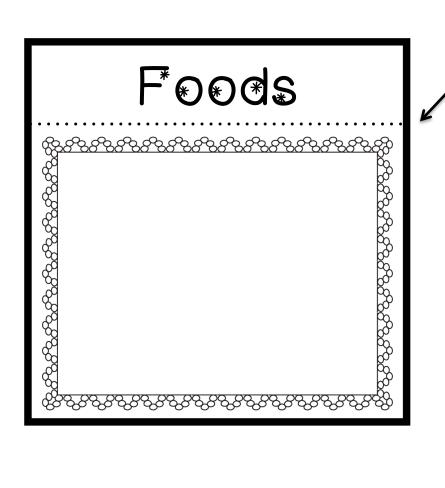




Fold here. Add a blank sheet the same size to write your information.

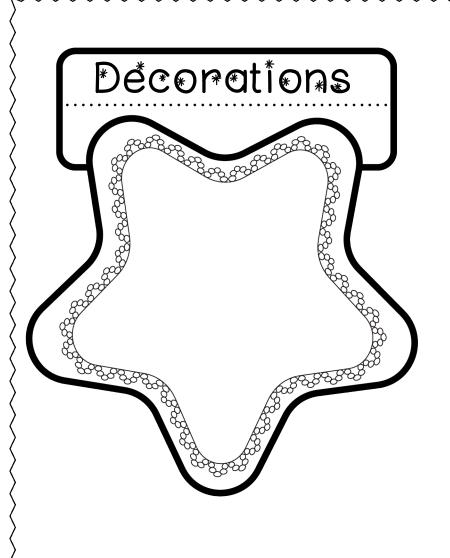


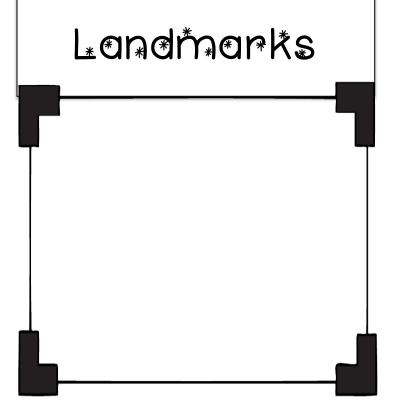
Cut along the solid line. Fold back. Glue along the edge of the left side. Add a blank sheet the same size as the template to write your information




Fold here. Add a blank sheet the same size to write your information. List different dishes and desserts that are prepared and served during the holiday season.

Card Design Your own card. Fold along the dotted line.











Orael

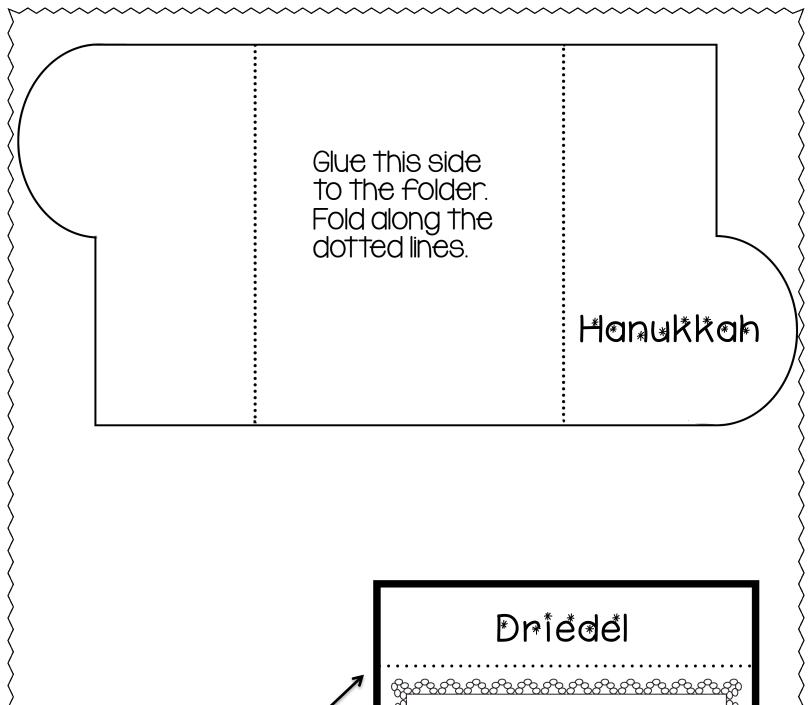


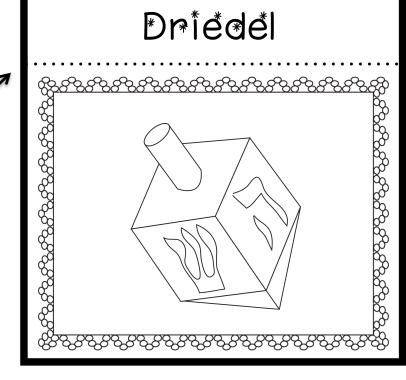
HOIIGOYS APOUNG The MOPIG



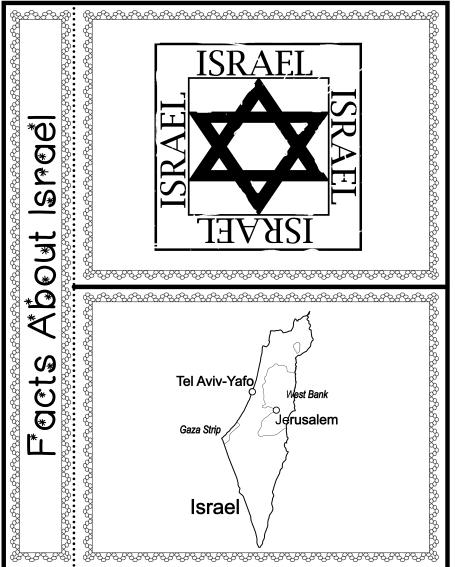
Israel










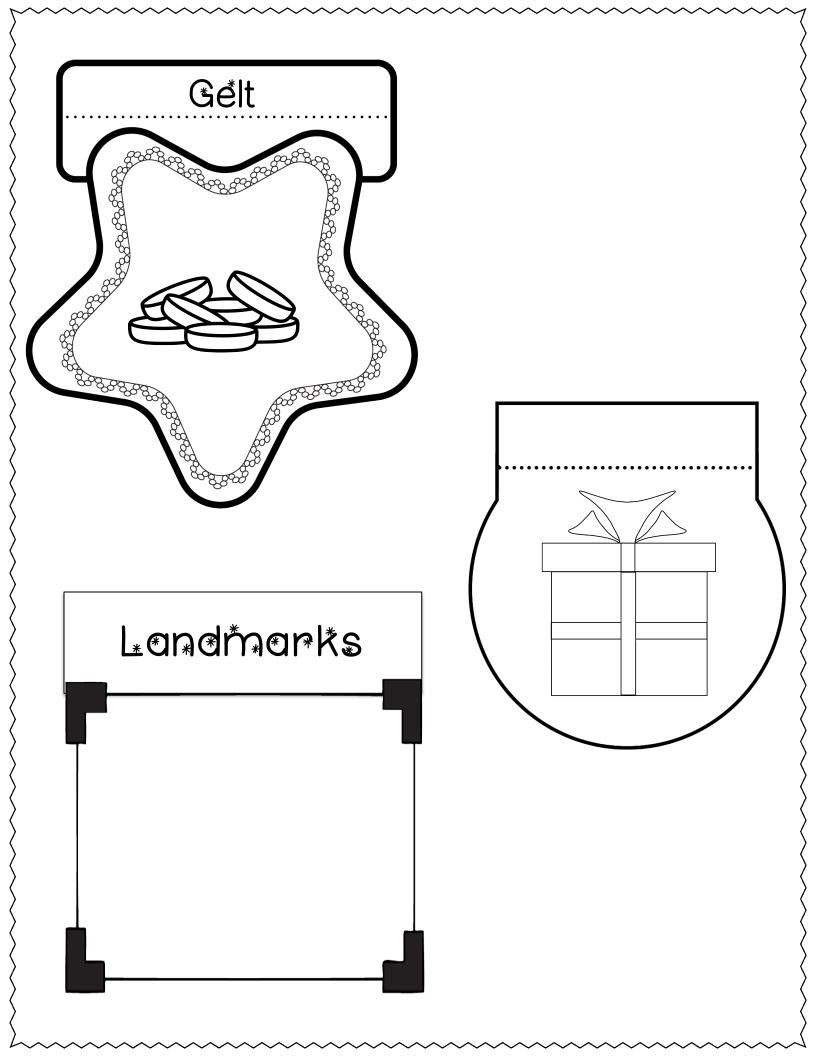


Cut along the solid line. Fold back. Glue along the edge of the left side. Add a blank sheet the same size as the template to write your information



Fold here. Add a blank sheet the same size to write your information. List different dishes and desserts that are prepared and served during the holiday season.

Card Design Your own card. Fold along the dotted line.




Holidays Around the World




gernany



HOIIGOYS
APOUNG
The
MOPIG



gernany







Glue this side to the folder. Fold along the dotted lines.

Father
Christmas


Fold here. Add a blank sheet the same size to write your information.





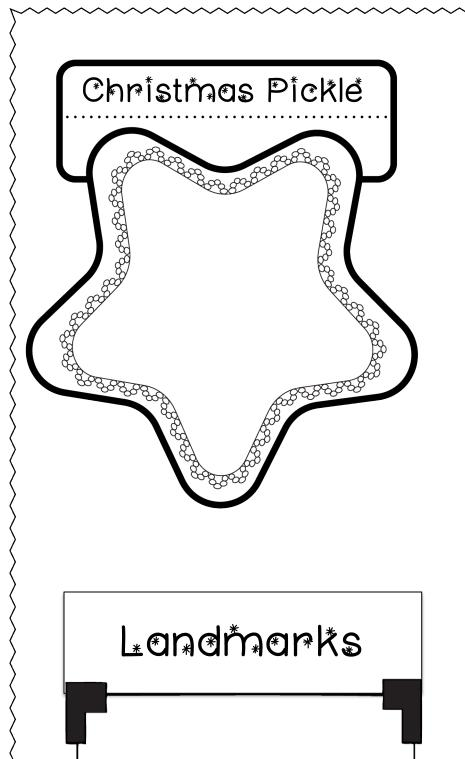


Cut along the solid line. Fold back. Glue along the edge of the left side. Add a blank sheet the same size as the template to write your information



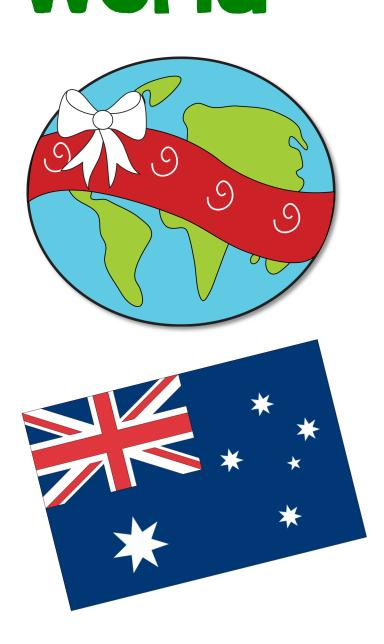
Fold here. Add a blank sheet the same size to write your information. List different dishes and desserts that are prepared and served during the holiday season.

Card Design Your own card. Fold along the dotted line.






Holidays Around the World




australia





HOIGOYS APOUNG The MOPIG




australia













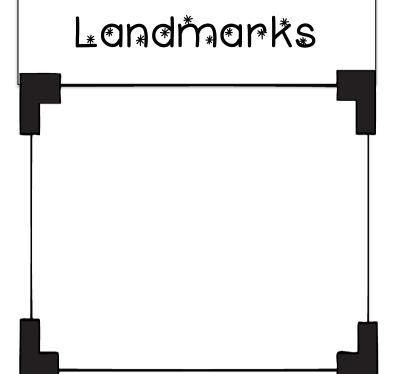
Cut along the solid line. Fold back. Glue along the edge of the left side. Add a blank sheet the same size as the template to write your information

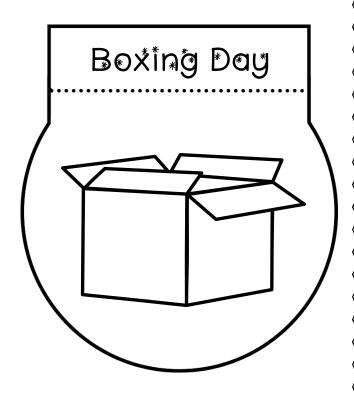


Fold here. Add a blank sheet the same size to write your information. List different dishes and desserts that are prepared and served during the holiday season.


Card Design Your own card. Fold along the dotted line.








Holidays Around the World

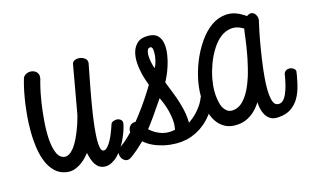








HOIGOYS APOUNG The MOPIG

















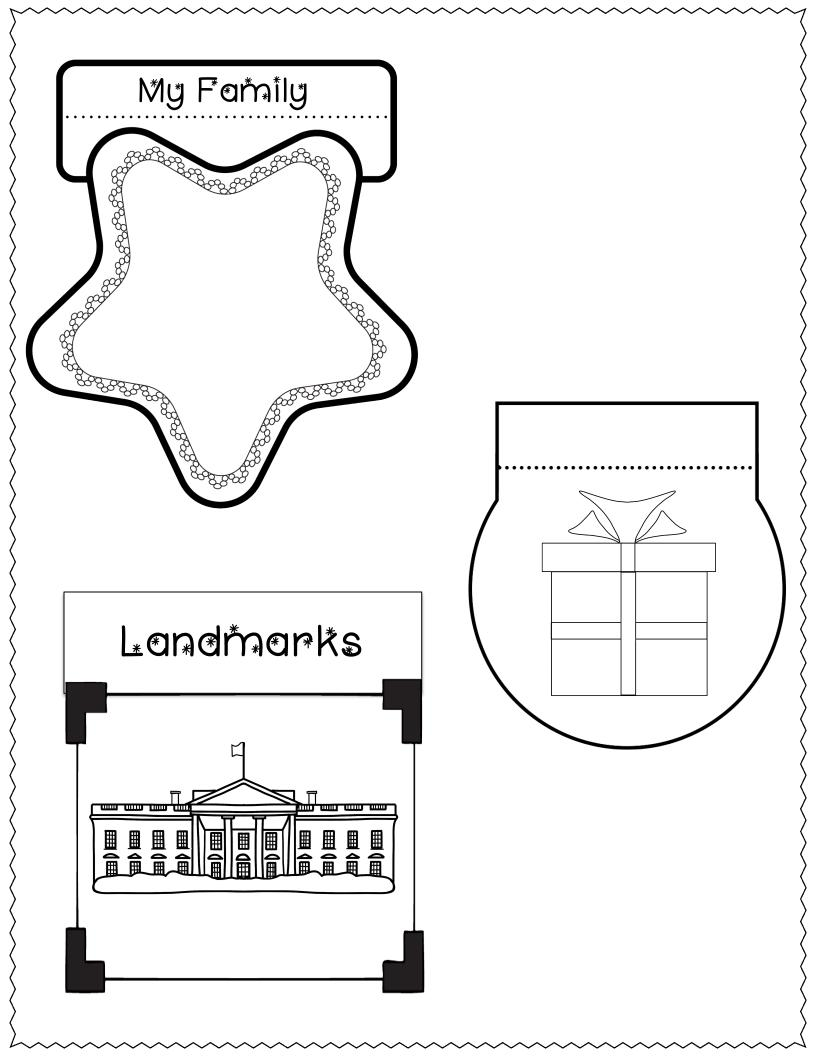
Cut along the solid line. Fold back. Glue along the edge of the left side. Add a blank sheet the same size as the template to write your information



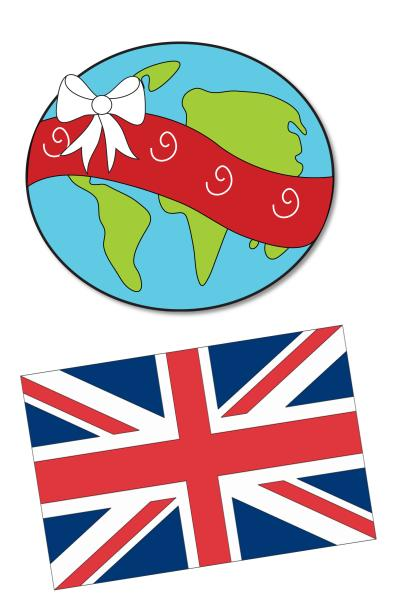
Fold here. Add a blank sheet the same size to write your information. List different dishes and desserts that are prepared and served during the holiday season.

Card Design Your own card. Fold along the dotted line.


\$\$4.584.584.584.584.584.584




Holidays Around the World




United Vingdom



HOIIGIUS APOUMGI The WOPIGI



United Vingdom







Glue this side to the folder. Fold along the dotted lines.

Father
Christmas

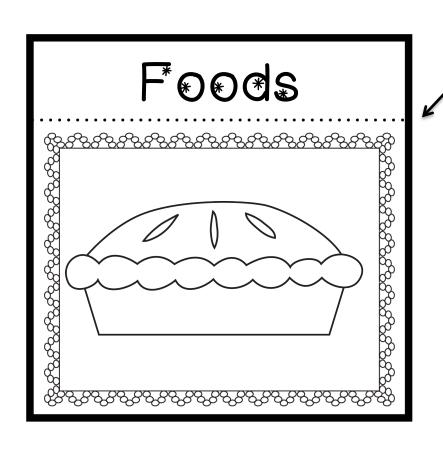
Fold here. Add a blank sheet the same size to write your information.





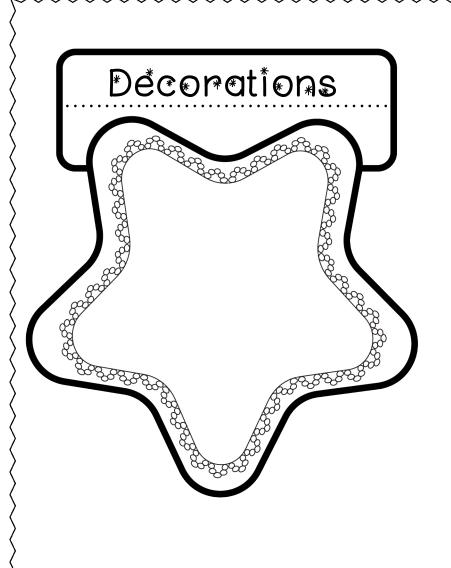


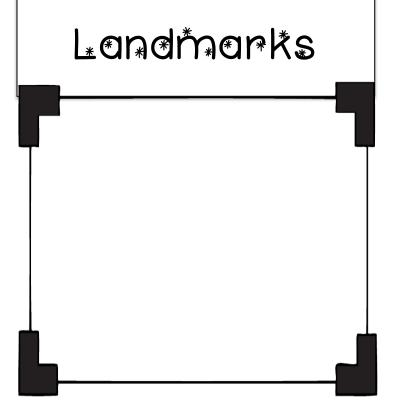
Cut along the solid line. Fold back. Glue along the edge of the left side. Add a blank sheet the same size as the template to write your information




Fold here. Add a blank sheet the same size to write your information. List different dishes and desserts that are prepared and served during the holiday season.

Letter to Father Christmas. Fold along the dotted line.

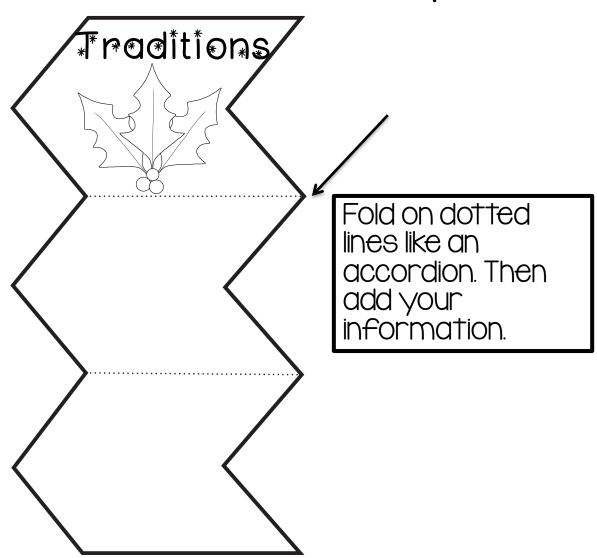







Fold on dotted line. Add a blank sheet the same size to write your information.

Generic templates




Joy of Giving




Fold on dotted line. Add a blank sheet the same size to write your information.

Generic templates

Joy of Giving

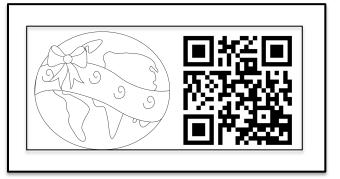



Fold on dotted line. Add a blank sheet the same size to write your information.

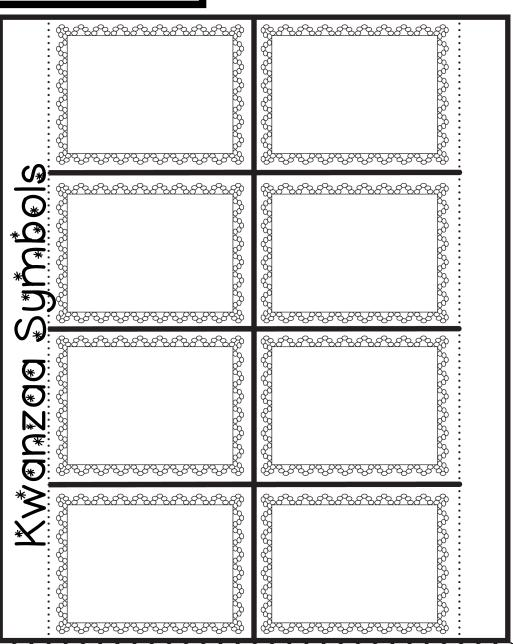



Generic templates

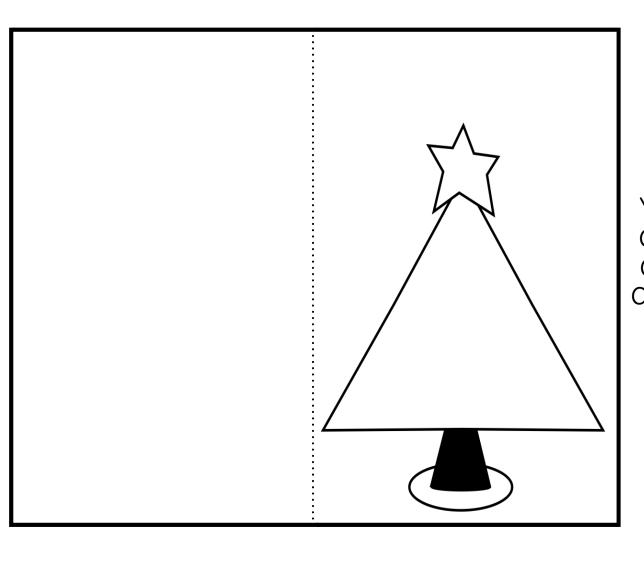
Country
Résourcés
Tickét











Card
Design
Your own
card. Fold
along the
dotted line.